


مؤسسة سعد المتقدمة التجارية SAAD AL-Mataqdema Trading Est. INDUSTRIA ELECTRO-MECHANICAL & INSTRUMENTATION SUPPLIER

موردون مواد الکهرباء الصناعية (ميکانيکية-مثبتات-موصلات) www.SAAD.SA.COM

## CMP Cable Glands & Accessories Short Form Catalogue 2014 / 15


















# 



## **CMP Products** - Terminating Cables is Our Business

For almost 60 years, CMP Products has continued to have an international reputation for quality and reliability across the industry and is regarded as a world leader in the field of Industrial and Explosive Atmosphere Cable Gland, Connector and Accessory design and manufacture. With a presence on every continent, CMP Products is able to deliver high quality, safe products, regardless of location.


CMP design and produce Cable Glands with Ex d/Ex e Zone 1, environments under CENELEC and IEC area classification rules.

**S O**LO

Additionally Cable Connectors for NEC and CEC classified Explosive Atmosphere locations, are available for Class I, II and III, Divisions 1 and 2, where Gas Groups A, B, C, D and Dust Groups E, F and G are present.

International Approvals are held including ATEX, IECEx, INMETRO, CSA, UL, NEPSI, CIDET, CCOE/PESO as well as Russian Trade Union certificates. In addition Marine Classification Society Approvals from Lloyds, DNV and ABS are also held.

Zone 2, Zone 21 and Zone 22 approvals for use in Gas Group IIC Cables Glands are available in Nickel Plated Brass, Brass, **Stainless Steel and Aluminium.** 



RAPID

# Triton CDS - The World's Safest Cable Gland





Therm<sup>E</sup>x

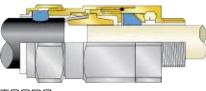
CMP Triton CDS Type T3CDS Triple Certified Flameproof (Type 'd'), Increased Safety (Type 'e') & Restricted Breathing (Type 'nR') indoor & outdoor Cable Gland for use in Zone 1, Zone 2, Zone 21 & Zone 22 Explosive Atmospheres.

- For use with all types of Armoured cable.
- Available in Nickel Plated Brass, Brass, Stainless Steel & Aluminium.
- Provides a Flameproof seal on the cable inner bedding.
- Environmental seal on cable outer sheath to IP68 & NEMA 4X.
- EMC Tested. .
- Provides mechanical cable retention & electrical continuity via • armour wire termination.
- Reversible armour cone & AnyWay universal clamping ring • arrangement allows the cable to be easily disconnected from the equipment.
- Deluge protected as standard.
- Operating temperature -60 to +130°C or -20 to +200°C. •
- Fully sequential, three step make off procedure. .
- Quick and easy assembly process, with face to face installation every time.
- "Right First Time" Installation concept, helps to reduce "down time" during plant construction whilst instilling peace of mind in the user.
- The risk of damage to the cable inner sheath is eliminated, regardless of the cable construction, even though the CDS sealing system is fully tightened every time.
- Uniform hexagon profile.



Available Options

- T3CDSPB Lead Sheathed
- T3CDSX / W Armour Specific
- TE1FU Compact Stainless Steel
- T3CDSHT High Temperature



TBCDS









Figure 1 - When a smaller diameter cable is installed the inner compensator operates to a lesser extent.

Unique Compensating Displacement Seal (CDS) system, compatible with all types of cable. At the critical cable sealing point the CDS system protects the cable inner sheath from any excess force, which is transferred to and absorbed by the internal compensator

This allows the Cable Gland to be tightened face to face every time

incorporated in the CDS system.

regardless of cable diameter.

**CDS Compensator** 






Figure 2 - When a larger diameter cable is installed the inner compensator operates to a greater extent.



## **E Series** - Double Seal Tri-Star for Armoured Cables



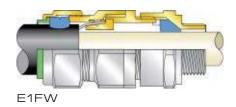


### Available Options

- E1FU / E2FU Universal for all Armours
- E1FX / E2FX Braid Armour Specific
- E1FW / E2FW SWA Specific
- E\*\*\*/M Mining Group I
- E\*\*\*D Deluge Protected

CMP E Type Tri-Star Triple Certified Flameproof (Type 'd'), Increased Safety (Type 'e') & Restricted Breathing (Type 'nR') indoor & outdoor Cable Gland for use in Zone 1, Zone 2, Zone 21 & Zone 22 Explosive Atmospheres with all types of armoured cable.

- For use with all types of Armoured cable.
- Available in Nickel Plated Brass, Brass & Aluminium.
- Provides a Flameproof seal on the cable inner bedding
- Environmental seal on the cable outer sheath to IP68 & NEMA 4X (IP66 as standard IP67, IP68 on request).
- EMC Tested.
- Provides mechanical cable retention & electrical continuity via armour wire termination.
- Armour cone & AnyWay universal clamping ring arrangement allows the cable to be easily disconnected from the equipment.
- E2\*\* for lead sheathed cable.



# A2F - Single Seal Tri-Star for Unarmoured Cables



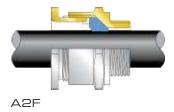
SØLO

CMP Type A2F Tri-star Triple Certified Flameproof (Type 'd'), Increased Safety (Type 'e') & Restricted Breathing (Type 'nR') indoor & outdoor Cable Gland for use in Zone 1, Zone 2, Zone 21 & Zone 22 Explosive Atmospheres with unarmoured & braided cable.

- For use with all types of Unarmoured cable.
- Available in Nickel Plated Brass, Brass, Stainless Steel & Aluminium.
- Provides a Flameproof seal on the cable bedding.
- Environmental seal on the cable outer sheath to IP68 & NEMA 4X.
- Provides cable retention.

RAPID

• Operating temperature -60 to +130°C or -20 to +200°C.





## RapidEx - Barrier Glands Made Easy RAPIDEX

### The effective sealing of instrument & electrical cables should not be underestimated.

Traditional barrier type Cable Glands employing a clay based sealing compound, have been used in the industry for many years to provide effective explosion protection. However, a certain degree of risk is associated with this traditional installation process & this risk increases with the number of cable cores. Multi-core cables require the highest degree of competence & a long installation time to ensure a void free, safe installation. Not to recognize this will lead to rework, or failure of the seal.

RapidEx is a Liquid Pour, Fast Curing, Liquid Resin Barrier Seal that installs in seconds & cures in minutes. Its unique formula begins with a low viscosity liquid that flows into the cable interstices completely surrounding the cable conductors, & in the process displacing the air from the Cable Gland's sealing chamber ensuring the "perfect seal".

- The viscosity increases & completely cures in less than 40 minutes (at 20°C).
- Reduces risk.
- Delivers unprecedented reliability.
- Minimises installation time.
- Clean & easy to use.
- Thermal endurance / age tested to IEC 60079-1:2007, CSA-C 22.2 & UL 2225.

RapidEx is certified for use in Explosive Atmospheres with Global Certification including approval under IEC, NEC & CEC installation codes.

For the perfect seal every time choose RapidEx - Barrier Glands Made Easy



# **REX Series - RapidEx** Barrier Cable Glands



#### Available Options

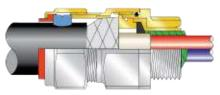
- PX2KREX Universal for all Armours
- PX2KWREX SWA Specific
- PX2KXREX Braid Armour Specific

SØI O

- PXSS2KREX Unarmoured
- PXRCREX Conduit Connection
- PX2KREX/M Mining Group I

CMP Type PX\*\*\*REX Tri-star Triple Certified Flameproof (Type 'd'), Increased Safety (Type 'e') & Restricted Breathing (Type 'nR') Cable Gland for use in Zone 1, Zone 2, Zone 21 & Zone 22 Explosive Atmospheres with all types of armoured & unarmoured cable providing a RapidEx barrier seal around the cable conductors & an environmental seal on the cable outer sheath.

- For use with all types of cable.
- Available in Nickel Plated Brass, Brass, Stainless Steel & Aluminium.
- Provides a Flameproof RapidEx seal on the cable bedding.
- Environmental seal on the cable outer sheath to IP68 & NEMA 4X.
- Provides mechanical cable retention.
- Operating temperature -60 to +85°C.
- Deluge Protected.



PX2KXREX

RAPIC



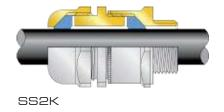
## **SS2K** - Double Seal Tri-Star for Unarmoured Cables



CMP Type SS2K Tri-Star Triple Certified Flameproof (Type 'd'), Increased Safety (Type 'e') & Restricted Breathing (Type 'nR') indoor & outdoor Cable Gland for use in Zone 1, Zone 2, Zone 21 & Zone 22 Explosive Atmospheres with unarmoured cables.

- For use with all types of Unarmoured cable.
- Available in Nickel Plated Brass, Brass, Stainless Steel & Aluminium.
- Provides a Flameproof seal on the cable bedding.
- Environmental seal on the cable outer sheath to IP68 & NEMA 4X.
- Provides excellent cable retention.
- Operating temperature -60 to +130°C or -20 to +200°C.

- SS2KTA Tape Armour
- SS2KHT High Temperature



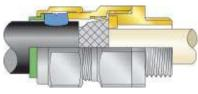
## CXe / CWe - Single Seal Ex e for Armoured Cables



S@LO.

The CMP CXe / CWe Cable Gland is suitable for use with Increased Safety (Type 'e') equipment.

- For use with all types of Armoured cable (CWe for SWA cable & CXe for all other armour types)
- Available in Nickel Plated Brass, Brass, Stainless Steel & Aluminium.
- Environmental seal on the cable outer sheath to IP68 & NEMA 4X (IP66 as standard IP67, IP68 on request).
- EMC Tested.
- Provides mechanical cable retention & electrical continuity via armour wire termination.
- Operating temperature -60 to +130°C or -20 to +200°C.



CXe

RAPID



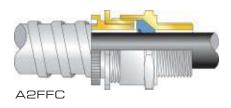
## A2FRC / A2FFC - Tri-Star with Conduit Connection





CMP Type A2FFC / A2FRC Tri-Star Triple Certified Flameproof (Type "d"), Increased Safety (Type "e") & Restricted Breathing (Type "nR") indoor & outdoor flexible / rigid conduit connection cable gland for use in Zones 1, 2, 21 & 22, Explosive Atmospheres with unarmoured cable housed in metallic conduit systems.

- For use with all types of Unarmoured cable housed in conduit.
- Available in Nickel Plated Brass, Brass, Stainless Steel & Aluminium.
- A2FFC for flexible conduit, A2FRC for rigid conduits or flexible conduits with corrosponding fitting.
- Provides a Flameproof seal on the cable bedding
- Environmental seal on the cable outer sheath to IP66.
- Provides cable retention.
- Operating temperature -60 to +130°C.

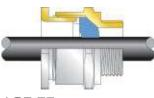


## A2F-FF - Tri-Star for Flat Form Cables



CMP Type A2F-FF Triple Certified Flameproof (Type 'd'), Increased Safety (Type 'e') and Restricted Breathing (Type 'nR') indoor and outdoor Cable Gland for use in Zone 1, Zone 2, Zone 21 and Zone 22 Explosive Atmospheres with flat form unarmoured and braided cable.

- For use with all types of Unarmoured & Braided flat form cable.
- Ideal for Heat Trace cables.
- Available in Nickel Plated Brass, Brass, Stainless Steel & Aluminium.
- Provides a Flameproof seal on the cable bedding.
- Environmental seal on the cable outer sheath to IP68.
- Provides cable retention.
- Operating temperature -60 to +130°C or -20 to +200°C.



A2F-FF









### Industrial / General Purpose Cable Glands





- For use with SWA cables.
- Available in Nickel Plated Brass, Brass, Stainless Steel & Aluminium.
- Provides mechanical cable retention & electrical continuity via armour wire termination.
- BWL available with longer body to protect the armour wires from impact.
- EMC Tested.
- For use with all types of Unarmoured cables.
- Available in Nickel Plated Brass, Brass, Stainless Steel & Aluminium.
- Environmental seal on the cable outer sheath to IP68 & NEMA 4X.
- Provides cable retention.







- For use with all types of Armoured cable (CW for SWA cable & CX for all other armour types).
- Available in Nickel Plated Brass, Brass, Stainless Steel & Aluminium.
- Environmental seal on the cable outer sheath to IP66
- EMC Tested.
- Provides mechanical cable retention & electrical continuity via armour wire termination.
- For use with all types of Unarmoured cables.
- Available in Nickel Plated Brass, Brass, Stainless Steel & Aluminium.
- Double seal.
- Environmental seal on the cable outer sheath to IP68 & NEMA 4X.
- Provides cable retention.
- For use with all types of Armoured cable.
- Available in Nickel Plated Brass, Brass, & Aluminium.
- Double seal.
- Environmental seal on the cable outer sheath to IP66.
  - EMC Tested.
  - Provides mechanical cable retention & electrical continuity via armour wire termination.





7



## **Cable & Conduit Accessories**



### ADAPTORS



IP66 IP67 IP68

### Available Options

- 737 In-line Adaptors & Reducers
- 787 90° Adaptors
- 777 Insulated Adaptors
- 797 Male to Male / Female to Female

The CMP range of Thread Conversion Adaptors & Reducers are designed to provide flexibility & versatility in the execution of construction works when there is a conflict between the type or size of the Cable Gland thread & the cable entry hole in the equipment.

These Thread Conversion Adaptors & Reducers are available with Male to Female connection threads & can be supplied with thread conversion between the forward & rear threads to either an increased or reduced size or a different thread type, e.g. Metric to NPT, or NPT or Metric.

- General Purpose versions available.
- Available in Nickel Plated Brass, Brass, Stainless Steel, Aluminium & Nylon (Ex e only).
- Entry thread seals available for IP68.
- Insulated Adaptors for areas where electromagnetic 'noise' & circulating eddy currents 'stray' particularly relevant in power plants.
- The CMP Type 787 Right Angled Adaptor is designed to protect cables when installed in confined spaces where the cable may otherwise be subject to excessive bending stress.



### STOPPER PLUGS



<sup>IP</sup>66 <sup>IP</sup>67 <sup>IP</sup>68

### Available Options

- 747 Recessed Head
- 757 Hexagon Head
- 767 Dome Head

CMP Stopper Plugs are designed to provide a permanent or temporary means of blanking unused cable entry holes in Flameproof & Increased Safety enclosures, enabling the equipment to be safely deployed in the Explosive Atmosphere.

CMP Type 767 Stopper Plugs are available in Brass, Aluminium, Stainless Steel or Nylon (Ex e), & can be supplied in a variety of thread forms & sizes.

- General Purpose versions available.
- Available in Nickel Plated Brass, Brass, Stainless Steel, Aluminium & Nylon (Ex e only).
- Entry thread seals available for IP68.
- Tamperproof versions available.









**CMP CABLE GLANDS & ACCESSORIES** 

## Cable & Conduit Accessories





#### Available Options

- 780 In-line
- PX780REX In-line RapidEx Barrier
- 784 45°
- PX784REX 45° RapidEx Barrier
- 789 90°
- PX789REX 90° RapidEx Barrier

CMP Metallic Unions are designed to allow connection of rigid & flexible conduit, or terminated Cable Glands, to any fixed equipment. Unions provide a running connection by means of an integral coupling arrangement that eliminates the need to rotate the conduit, or cable, or equipment to achieve a correct termination.

- Entry thread seals available for IP68.
- Available in Nickel Plated Brass, Brass, Stainless Steel & Aluminium.
- In-line, 45° & 90° versions available.
- Ease of installation makes the process of removing the conduit or other terminated cable entry device from the equipment a simple, fast & effective.
- RapidEx barrier versions available.
- Epoxy compound versions also available.
- Compact design ideal for tight installations.





### **BREATHER / DRAINS**



IP66 IP67 IP68

### Available Options

- 781E Ex e Increased Safety
- 781D Ex d Flameproof

The CMP Type 781 Breather / Drain Plug's are designed for Flameproof Ex d and Increased Safety Ex e apparatus that is susceptible to condensation or prone to moisture collection or ingress during normal operation. The Type 781's are designed to act as both a drainage device, when mounted in a bottom entry of the equipment, and also to enable the inside air to breathe with the external environment under normal ambient and atmospheric conditions, whilst excluding further dust and moisture from penetrating the enclosure.

The Type 781E Breather / Drain Plug is supplied complete with an integral entry thread 'O' ring seal, and a castellated locknut to facilitate drainage from inside the enclosure.

- The 781D must be installed into a threaded entry hole. •
- Available in Nickel Plated Brass, Brass, Stainless Steel, • Aluminium & Nylon (Ex e only).
- IP66.

RAPID

- Filter prevents any dirt or other foreign bodies from entering the enclosure.
- Breathing capabilities help to combat the build-up of • moisture & potential condensation in the apparatus.
- Draining features enable release of any water that • has penetrated the apparatus whilst maintaining the applicable form of protection.







### How to Order Please contact CMP for all ordering queries

						20 - E1FW - Nickel Plated Brass - 1/2" NPT													
EXAMPLE				SIZE		ТҮРЕ		TANDARD	STAINLE	STAINLESS STEEL			ENTRY		1/2″				
			20		E1FW		1R/	1RA d		4			3		1				
Cable															E	e	e		
Gland Size / Type	ize Options		ns Supply Type		ply Type	CMP Suffix			Material		Entry Thread Type		ad		Metric (suffix not required)	Imperial	PG	NPT / BSP / NPSM	
e.g. 20E1FW	D	Deluge	Seal	1	Gland	RA	Glan	d *	Br	ass	* Metric		c í	1A		1/2″	7	3/8″	
	С	CIEI	L	2	Pack	RA/M	Minir	ig <mark>1</mark>	1 Aluminium		1	Imperi	al	1	M20	5/8″	9	1/2″	
								2	2 Nylon		2	PG		2	M25	3/4″	11	3/4″	
								3	3 Mild Steel		3	NPT		3	M32	1″	13.5	1″	
								4	4 Stainless Steel		4	BSPP	<b>,</b>	4	M40	1 1⁄4″	16	1 1⁄4"	
								5	Nickel P	ated Brass	5	NPSN	1	5	M50	1 1⁄2″	21	1 ½″	
											6	BSPT		6	M63	2″	29	2″	
														7	M75	2 1/2"	36	2 1/2"	
														8	M90	3″	42	3″	
														9	M100	3 1/2"	48	3 1/2"	
														10	M115	4″		4″	
														11	M130	4 1/2"		4 ½″	
														12		5″		5″	

\* No suffix required

\*\*Other thread sizes available upon request

### ARMOURED GLANDS - T3CDS SHOWN AS EXAMPLE

		Available I	Cable Bedding		Overall Cable		Armour Wire Diameter				Across Flats	Across		Combined Ordering Reference						
Cable Gland		Standa	Option	Diameter "A"		Diameter "B"			Grooved Cone (x)		Stepped Cone (w)		Corners "D"	Protrusion Length	(*	Cable Gland				
Size	Metric	Thread Length (Metric) "E"	NPT	Thread Length (NPT) "E"	NPT	Min	Max	Min	Max	Min	Max	Min	Max	Мах	Max	"F"	Size	Туре	Ordering Suffix	Weight (Kgs)
205/16	M20	15.0	1/2"	19.9	3/4"	3.1	8.7	6.1	13.2	0.15	0.5	0.8	1.25	24.0	26.4	78.7	20S/16	T3CDS	1RA	0.200
205	M20	15.0	1/2"	19.9	3/4"	6.1	11.7	9.5	15.9	0.15	0.5	0.8	1.25	24.0	26.4	78.7	20S	T3CDS	1RA	0.196
20	M20	15.0	1/2"	19.9	3/4"	6.5	14.0	12.5	20.9	0.2	0.5	0.8	1.25	30.5	33.6	76.2	20	T3CDS	1RA	0.277
255	M25	15.0	3/4"	20.2	1"	11.0	20.0	14.0	22.0	0.2	0.6	1.25	1.6	37.5	41.3	88.8	25S	T3CDS	1RA	0.435
25	M25	15.0	3/4"	20.2	1"	11.0	20.0	18.2	26.2	0.2	0.6	1.25	1.6	37.5	41.3	88.8	25	T3CDS	1RA	0.435
32	M32	15.0	1"	25.0	1 1/4"	17.0	26.3	23.7	33.9	0.2	0.6	1.6	2.0	46.0	50.6	90.7	32	T3CDS	1RA	0.633
40	M40	15.0	1 1/4"	25.6	1 1/2"	22.0	32.2	27.9	40.4	0.2	0.8	1.6	2.0	55.0	60.5	93.2	40	T3CDS	1RA	0.905
505	M50	15.0	1 1/2"	26.1	2"	29.5	38.2	35.2	46.7	0.2	0.8	2.0	2.5	60.0	66.0	100.7	50S	T3CDS	1RA	1.124
50	M50	15.0	2"	26.9	2 1/2"	35.6	44.1	40.4	53.1	0.3	0.8	2.0	2.5	70.1	77.1	105.8	50	T3CDS	1RA	1.604
63S	M63	15.0	2"	26.9	2 1/2"	40.1	50.0	45.6	59.4	0.3	0.8	2.0	2.5	75.0	82.4	102.5	63S	T3CDS	1RA	1.732
63	M63	15.0	2 1/2"	39.9	3"	47.2	56.0	54.6	65.9	0.3	0.8	2.0	2.5	80.0	88.0	105.4	63	T3CDS	1RA	1.778
755	M75	15.0	2 1/2"	39.9	3"	52.8	62.0	59.0	72.1	0.3	0.8	2.0	2.5	90.0	99.0	110.6	75S	T3CDS	1RA	2.573
75	M75	15.0	3"	41.5	3 1/2"	59.1	68.0	66.7	78.5	0.3	0.8	2.5	3.0	100.0	110.0	120.3	75	T3CDS	1RA	3.329
90	M90	24.0	3"	42.8	4"	66.6	80.0	76.2	90.4	0.4	0.8	3.15	4.0	115.0	126.5	138.9	90	T3CDS	1RA	4.870
100	M100	24.0	4"	44.0	5"	76.0	91.0	86.1	101.5	0.4	0.8	3.15	4.0	127.0	139.7	128.2	100	T3CDS	1RA	4.969
115	M115	24.0	4"	44.0	5"	86.0	98.0	101.5	110.3	0.4	0.8	3.15	4.0	138.0	151.8	161.3	115	T3CDS	1RA	7.721
130	M130	24.0	5"	46.8	6"	97.0	115.0	114.2	123.3	0.4	0.8	3.15	4.0	157.0	172.7	173.3	130	T3CDS	1RA	9.777
		For material options														nless Steel "4",				

For NPT options please and the following orgins to the material suffic, 112 = 51, 514 = 52, 114 = 53, 114 = 53, 112 = 53, 212 = 50, 2112 = 57, 514 = 56, 5112 = 56 [stass requires prents 0] Examples : 32T3CDS1RA534 = Nickel Plated Brass 1-1/4" NPT, SOT3CDSTRA035 = Brass 1-1/2" NPT, 2ST3CDSTRA532 = Stainless Steel 3/4" NPT, 2OT3CDSTRA53 = Nickel Plated Brass 20mm Dimensions are disclosured in millimetres unless otherwise stated

UNARMOURED GLANDS - A2F SHOWN AS EXAMPLE

Cable Gland Size		Available	Entry Thr	eads 'C'		Overall Cable Diameter "A"		Across Flats "D"	Across Corners			ed Orderi (*Brass M	Cable	
		Standa	ard		Option				"D"	Protrusion		( Diass ii		
	Metric	Thread Length (Metric) "E"	NPT	Thread Length (NPT) "E"	NPT	Min	Min Max	Max	Мах	Length "F"	Size	Туре	Ordering Suffix	Gland Weight (Kgs)
205/16	M20	15.0	1/2"	19.9	3/4"	3.2	8.7	24.0	26.4	25.1	20S16	A2F	1RA	0.070
205	M20	15.0	1/2"	19.9	3/4"	6.1	11.7	24.0	26.4	25.1	205	A2F	1RA	0.064
20	M20	15.0	1/2"	19.9	3/4"	6.5	14.0	27.0	29.7	27.2	20	A2F	1RA	0.072
25	M25	15.0	3/4"	20.2	1"	11.1	20.0	36.0	39.6	35.5	25	A2F	1RA	0.132
32	M32	15.0	1"	25.0	1 1/4"	17.0	26.3	41.0	45.1	34.2	32	A2F	1RA	0.153
40	M40	15.0	1 1/4"	25.6	1 1/2"	23.5	32.2	50.0	55.0	35.1	40	A2F	1RA	0.200
505	M50	15.0	1 1/2"	26.1	2"	31.0	38.2	55.0	60.5	32.0	50S	A2F	1RA	0.261
50	M50	15.0	2"	26.9	2 1/2"	35.6	44.1	60.0	66.0	36.3	50	A2F	1RA	0.269
635	M63	15.0	2"	26.9	2 1/2"	41.5	50.0	70.5	77.6	33.5	63S	A2F	1RA	0.431
63	M63	15.0	2 1/2"	39.9	3"	47.2	56.0	75.0	82.5	35.8	63	A2F	1RA	0.402
755	M75	15.0	2 1/2"	39.9	3"	54.0	62.0	80.0	88.0	34.2	755	A2F	1RA	0.517
75	M75	15.0	3"	41.5	3 1/2"	61.1	68.0	84.0	92.4	40.6	75	A2F	1RA	0.503
90	M90	24.0	3"	42.8	4"	66.6	80.0	108.0	118.8	58.3	90	A2F	1RA	1.604
100	M100	24.0	4"	44.0	5"	76.0	91.0	123.0	135.3	55.2	100	A2F	1RA	1.777
115	M115	24.0	4″	44.0	5"	86.0	98.0	133.4	146.7	65.2	115	A2F	1RA	2.675
130	M130	24.0	5"	46.8	6"	97.0	115.0	152.4	167.6	73.9	130	A2F	1RA	3.803

Consideration options prease and the following distribution to bial and the ordering and the electric press of the channel of the ordering states of the channel of the



















### **AL-Khobar Branch**

Address: King Faisal Street, Cross 12 P.O. Box: 31952, AL Khobar, KSA Phone: +966 (13) 8945032 Mobile Number: +966 552252316 +966 508256599

Email: Info@saad.sa.com Email: Sales@saad.sa.com

#### www.saad.sa.com

### **Jeddah Branch**

Phone: +966 (12) 8945032 Mobile Number: +966 552252316 +966 508256599 Email: Info@saad.sa.com

Email: Sales@saad.sa.com

www.saad.sa.com

### **Riyadh Branch**

Address: King Fahad Road, Mashriq Address: Ghorabi Electrical Market P.O. Box: 3863, Jeddah, 6818, KSA P.O. Box: 33189, Riyadh, 12643, KSA Phone: +966 (11) 8945032 Mobile Number: +966 552252316 +966 508256599

Email: Info@saad.sa.com Email: Sales@saad.sa.com



www.saad.sa.com